

 $5\mathrm{x}5\mathrm{mm}$ SQUARE TOP LED LAMP

Features

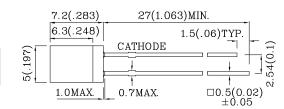
- LOW POWER CONSUMPTION.
- ULTRA BRIGHTNESS IS AVAILABLE.
- WIDE VIEWING ANGLE.
- RELIABLE AND RUGGED.
- EXCELLENT UNIFORMITY OF LIGHT OUTPUT.
- IDEAL AS FLUSH MOUNTED PANEL INDICATORS.
- LONG LIFE SOLID STATE RELIABILITY.
- RoHS COMPLIANT.







6(.236)



Notes:

- 1. All dimensions are in millimeters (inches).
- 2. Tolerance is \pm 0.25(0.01") unless otherwise noted.
- 3. Specifications are subject to change without notice.

Absolute Maximum Ratings (TA=25°C)	UG (GaP)	Unit			
Reverse Voltage	VR	5	V		
Forward Current	IF	25	mA		
Forward Current (Peak) 1/10 Duty Cycle 0.1ms Pulse Width	iFS	140	mA		
Power Dissipation	Рт	62.5	mW		
Operating Temperature	TA	-40 ~ +85	°C		
Storage Temperature	Tstg	-40 ~ +85	•C		
Lead Solder Temperature [2mm Below Package Base]	260°C For 3 Seconds				
Lead Solder Temperature [5mm Below Package Base]	260°C For 5 Seconds				

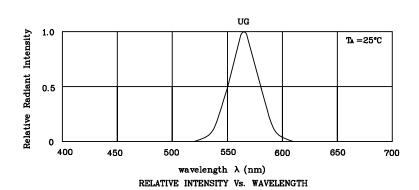
Operating Characteristic (TA=25°C)	UG (GaP)	Unit	
Forward Voltage (Typ.) (IF=10mA)	$V_{\rm F}$	2.0	V
Forward Voltage (Max.) (IF=10mA)	$V_{\rm F}$	2.5	V
Reverse Current (Max.) (VR=5V)	IR	10	uA
Wavelength Of Peak Emission (Typ.) (IF=10mA)	λΡ	565	nm
Wavelength Of Dominant Emission (Typ.) (IF=10mA)	λ D	568	nm
Spectral Line Full Width At Half-Maximum (Typ.) (IF=10mA)	Δλ	30	nm
Capacitance (Typ.) (VF=0V, f=1MHz)	С	15	pF

Part Number	Emitting Color	Emitting Material	Lens-color	Luminous Intensity (IF=10mA) mcd		Wavelength nm λ P	Viewing Angle 2 0 1/2
				min.	typ.		
XSUG23D	Green	GaP	Green Diffused	1	2.8	565	110°
Published Date :	JAN 21,2008	Drawin	g No : XDSA2520	V4	Checl	ked : B.L.LIU	P.1/4

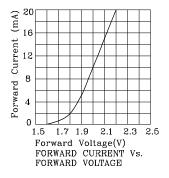


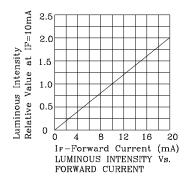
5x5mm SQUARE TOP LED LAMP

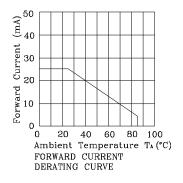


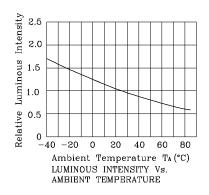


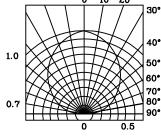
♦ UG









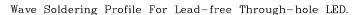


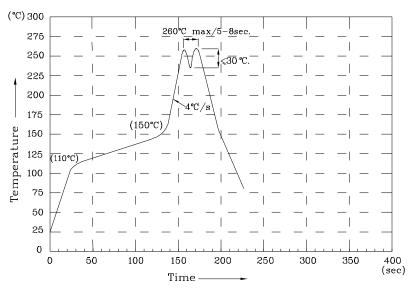
SPATIAL DISTRIBUTION

Published Date : JAN 21,2008 Drawing No : XDSA2520 V4 Checked : B.L.LIU P.2/4

5x5mm SQUARE TOP LED LAMP







NOTES:

- 1.Recommend the wave temperature 245°C~260°C.The maximum soldering temperature should be less than 260°C.
- 2.Do not apply stress on epoxy resins when temperature is over 85 degree $^{\circ}\text{C}.$
- 3. The soldering profile apply to the lead free soldering ($\mathrm{Sn}/\mathrm{Cu}/\mathrm{Ag}$ alloy).
- 4. No more than once.

Remarks:

If special sorting is required (e.g. binning based on forward voltage, Luminous intensity/ luminous flux, or wavelength), the typical accuracy of the sorting process is as follows:

- 1. Wavelength: +/-1nm
- 2. Luminous intensity/ luminous flux: +/-15%
- 3. Forward Voltage: ± -0.1 V

Note: Accuracy may depend on the sorting parameters.

 $Published \ Date: JAN\ 21,2008 \qquad \qquad Drawing \ No: XDSA2520 \qquad \qquad V4 \qquad \qquad Checked: B.L.LIU \qquad P.3/4$

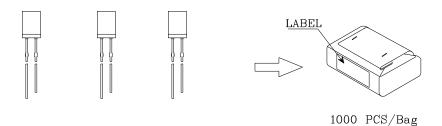


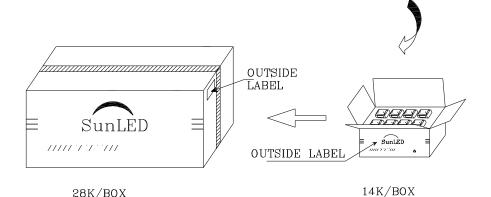
 $5\mathrm{x}5\mathrm{mm}$ SQUARE TOP LED LAMP

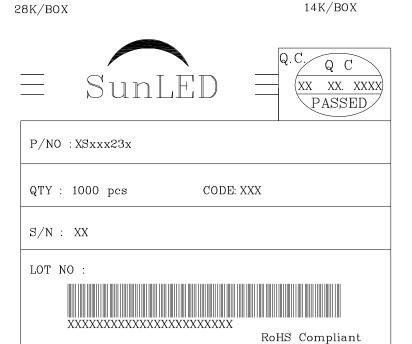


PACKING & LABEL SPECIFICATIONS

XSUG23D







 $Published\ Date: JAN\ 21,2008 \qquad \qquad Drawing\ No: XDSA2520 \qquad \qquad V4 \qquad \qquad Checked: B.L.LIU \qquad P.4/4$