

10mm SOLID STATE LAMP

Features

- Radial / Through hole package
- \bullet Reliable & robust
- Low power consumption
- Available on tape and reel
- RoHS Compliant

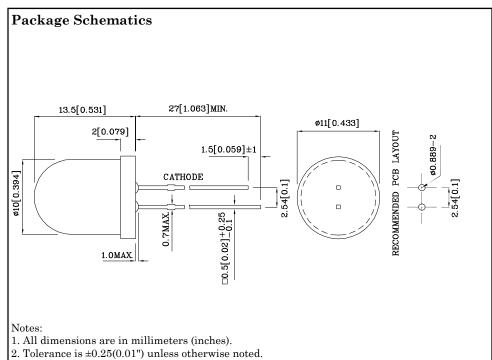






Dec 16,2013

ATTENTION
OBSERVE PRECAUTIONS
FOR HANDLING
ELECTROSTATIC
DISCHARGE
SENSITIVE
DEVICES



3. Specifications are subject to change without notice.

Absolute Maximum Rating (TA=25°C)	FWS (InGaN)	Unit		
Reverse Voltage	V_{R}	5	V	
Forward Current	I_{F}	30	mA	
Forward Current (Peak) 1/10 Duty Cycle 0.1ms Pulse Width	10 Duty Cycle i _{FS}		mA	
Power Dissipation	P_{D}	120	mW	
Operating Temperature	T_A -40 ~ +85		°C	
Storage Temperature	Tstg	-40 ~ +85		
Electrostatic Discharge Thres	250	V		
Lead Solder Temperature [2mm Below Package Base]	260°C For 3 Seconds			
Lead Solder Temperature [5mm Below Package Base]	260°C For 5 Seconds			

Operating Characteristics (TA=25°C)		FWS (InGaN)	Unit
Forward Voltage (Typ.) (I _F =20mA)	V_{F}	3.3	V
Forward Voltage (Max.) (I _F =20mA)	V_{F}	4	V
Reverse Current (Max.) $(V_R=5V)$	I_R	50	uA
Chromaticity Coordinates	X	0.31	
(Typ.)	у	0.31	
Capacitance (Typ.) (V _F =0V, f=1MHz)	С	100	рF

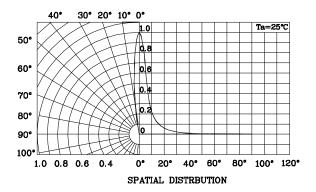
Part Number	Emitting Color	Emitting Material	Lens-color	$\begin{array}{c} {\rm Luminous\ Intensity} \\ {\rm CIE127\text{-}2007*\ (I_F\text{=}20mA)} \\ {\rm mcd} \end{array}$		Viewing Angle 20 1/2
				min.	typ.	
XLFWS01W	White	InGaN	Water Clear	9000*	13990*	15°

^{*}Luminous intensity value is in accordance with CIE127-2007 standards.

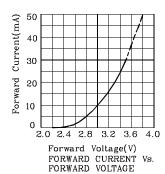
XDSB3999 V4-Z Layout: Maggie L.

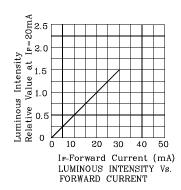


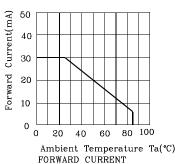




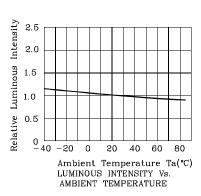
FWS



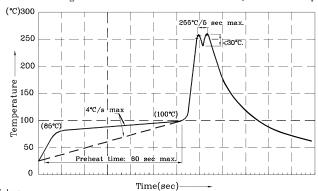




DERATING CURVE



Wave Soldering Profile For Thru-Hole Products (Pb-Free Components)



Notes:

- Notes. I. Recommend pre-heat temperature of 105°C or less (as measured with a thermocouple attached to the LED pins) prior to immersion in the solder wave with a maximum solder bath temperature of $260^{\circ}C$ 2. Peak wave soldering temperature between $245^{\circ}C \sim 255^{\circ}C$ for 3 sec
- (5 sec max).
- $3.\mathrm{Do}$ not apply stress to the epoxy resin while the temperature is above $85^{\circ}\mathrm{C}$. $4.\mathrm{Fixtures}$ should not incur stress on the component when mounting and during soldering process. 5.SAC 305 solder alloy is recommended.
- 6. No more than one wave soldering pass

Remarks:

If special sorting is required (e.g. binning based on forward voltage, Luminous intensity / luminous flux, or chromaticity),

the typical accuracy of the sorting process is as follows:

- 1. Measurement tolerance of the chromaticity coordinates is ± 0.02 .
- 2. Luminous Intensity / Luminous Flux: +/-15%
- 3. Forward Voltage: +/-0.1V

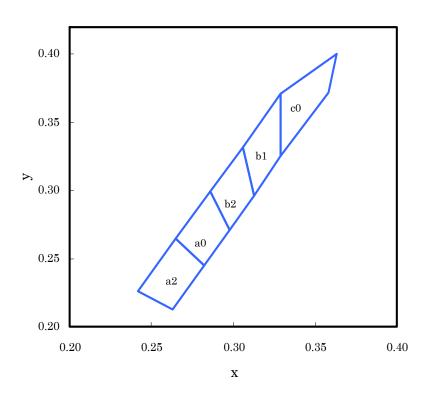
Note: Accuracy may depend on the sorting parameters.





XLFWS01W

White CIE



	X	У		x	У		X	у
	0.263	0.213	a0	0.282	0.245		0.298	0.271
a2	0.282	0.245		0.298	0.271	b2	0.313	0.296
az	0.265	0.265		0.286	0.299	02	0.306	0.332
	0.242	0.226		0.265	0.265		0.286	0.299
b1	0.313	0.296	c0	0.329	0.325			
	0.329	0.325		0.358	0.372			
	0.329	0.371		0.363	0.400			
	0.306	0.332		0.329	0.371			

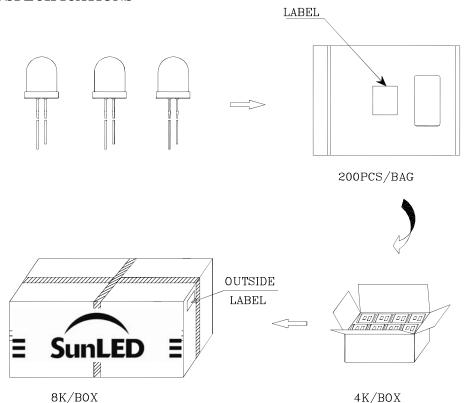
Notes:

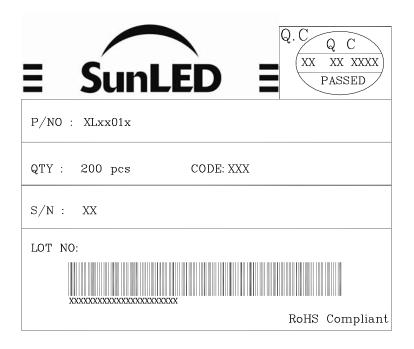
Shipment may contain more than one chromaticity regions. Orders for single chromaticity region are generally not accepted. Measurement tolerance of the chromaticity coordinates is ± 0.02 .



10mm SOLID STATE LAMP

PACKING & LABEL SPECIFICATIONS





TERMS OF USE

- 1. Data presented in this document reflect statistical figures and should be treated as technical reference only.
- $2. \ Contents \ within \ this \ document \ are \ subject \ to \ improvement \ and \ enhancement \ changes \ without \ notice.$
- 3. The product(s) in this document are designed to be operated within the electrical and environmental specifications indicated on the datasheet. User accepts full risk and responsibility when operating the product(s) beyond their intended specifications.
- 4. The product(s) described in this document are intended for electronic applications in which a person's life is not reliant upon the LED. Please consult with a SunLED representative for special applications where the LED may have a direct impact on a person's life.
- 5. The contents within this document may not be altered without prior consent by SunLED.
- 6. Additional technical notes are available at http://www.SunLEDusa.com/TechnicalNotes.asp

Dec 16,2013