

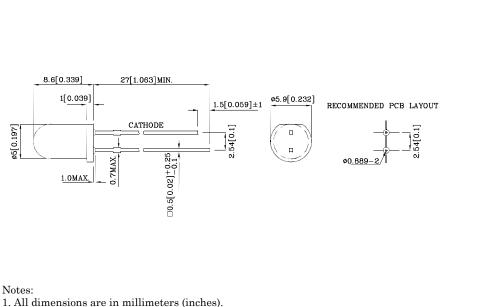
# Part Number: XLCWD12W

T-1 3/4 (5mm) SOLID STATE LAMP

- Radial / Through hole package
- Reliable & robust
- Low power consumption
- Available on tape and reel
- RoHS Compliant



ATTENTION OBSERVE PRECAUTIONS FOR HANDLING ELECTROSTATIC DISCHARGE SENSITIVE DEVICES



**Package Schematics** 

- 2. Tolerance is  $\pm 0.25(0.01")$  unless otherwise noted.
- 3. Specifications are subject to change without notice.

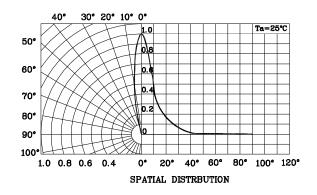
Absolute Maximum Ratings (T <sub>A</sub> =25°C)	CWD (InGaN)	Unit	
Reverse Voltage	$V_{\mathrm{R}}$	5	V
Forward Current	$I_{\rm F}$	30	mA
Forward Current (Peak) 1/10 Duty Cycle 0.1ms Pulse Width	$i_{\rm FS}$	150	mA
Power Dissipation	$\mathbf{P}_{\mathbf{D}}$	120	mW
Operating Temperature	$T_{\rm A}$	-40 ~ +85	°C
Storage Temperature	Tstg	-40 ~ +85	
Electrostatic Discharge Threshold (HBM)	250	v	
Lead Solder Temperature [2mm Below Package Base]	260°C For 3 Seconds		
Lead Solder Temperature [5mm Below Package Base]	260°C For 5 Seconds		

Operating Characteristics (T <sub>A</sub> =25°C)		CWD (InGaN)	Unit
Forward Voltage (Typ.) (I <sub>F</sub> =20mA)	$V_{\mathrm{F}}$	3.3	V
Forward Voltage (Max.) (I <sub>F</sub> =20mA)	$V_{\rm F}$	4	V
Reverse Current (Max.) (V <sub>R</sub> =5V)	$I_R$	50	uA
Chromaticity Coordinates (Typ.)	x	0.31	
	У	0.31	
Capacitance (Typ.) (V <sub>F</sub> =0V, f=1MHz)	С	100	pF

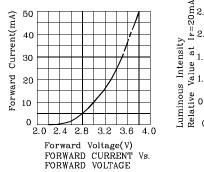
Part Number	Emitting Color	Emitting Material	Lens-color	Luminous Intensity CIE127-2007* (I <sub>F</sub> =20mA) mcd		Viewing Angle 20 1/2
				min.	typ.	
XLCWD12W	White	InGaN	Water Clear	2000*	3590*	20°

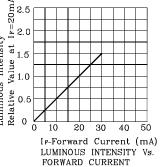
\*Luminous intensity value is in accordance with CIE127-2007 standards.

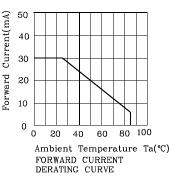


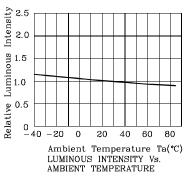


#### CWD

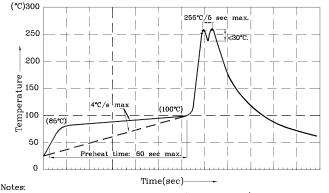








Wave Soldering Profile For Thru-Hole Products (Pb-Free Components)



I.Recommend pre-heat temperature of 105°C or less (as measured with a thermocouple attached to the LED pins) prior to immersion in the solder wave with a maximum solder bath temperature of 260°C
2.Peak wave soldering temperature between 245°C ~ 255°C for 3 sec

(5 sec max).

3.Do not apply stress to the epoxy resin while the temperature is above  $85^{\circ}$ C. 4.Fixtures should not incur stress on the component when mounting and

during soldering process. 5.SAC 305 solder alloy is recommended.

6.No more than one wave soldering pass

#### Remarks:

If special sorting is required (e.g. binning based on forward voltage, luminous intensity/ luminous flux or chromaticity), the typical accuracy of the sorting process is as follows:

1. Measurement tolerance of the chromaticity coordinates is  $\pm 0.02$ .

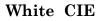
2. Luminous Intensity/ Luminous Flux: +/-15%

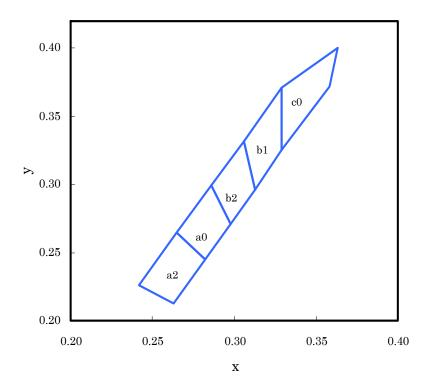
3. Forward Voltage: +/-0.1V

Note: Accuracy may depend on the sorting parameters.



## XLCWD12W





	x	У		x	У		x	у
	0.263	0.213	a0	0.282	0.245	b2	0.298	0.271
a2	0.282	0.245		0.298	0.271		0.313	0.296
a2	0.265 0.265	au	0.286	0.299	02	0.306	0.332	
	0.242	0.226		0.265	0.265		0.286	0.299
b1	0.313	0.296	c0	0.329	0.325			
	0.329	0.325		0.358	0.372			
	0.329	0.371		0.363	0.400			
	0.306	0.332		0.329	0.371			

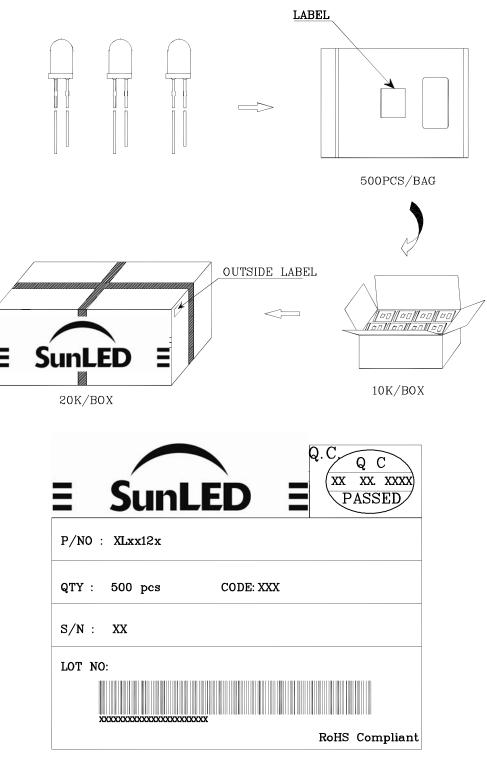
Notes:

Shipment may contain more than one chromaticity regions.

Orders for single chromaticity region are generally not accepted. Measurement tolerance of the chromaticity coordinates is  $\pm 0.02$ .



## **PACKING & LABEL SPECIFICATIONS**



#### TERMS OF USE

- 1. Data presented in this document reflect statistical figures and should be treated as technical reference only.
- 2. Contents within this document are subject to improvement and enhancement changes without notice.
- 3. The product(s) in this document are designed to be operated within the electrical and environmental specifications indicated on the datasheet.
- User accepts full risk and responsibility when operating the product(s) beyond their intended specifications.
- 4. The product(s) described in this document are intended for electronic applications in which a person's life is not reliant upon the LED. Please
- consult with a SunLED representative for special applications where the LED may have a direct impact on a person's life.
- 5. The contents within this document may not be altered without prior consent by SunLED.
- $6. Additional technical notes are available at \underline{http://www.SunLEDusa.com/TechnicalNotes.asp} and \underline{http://www.SunLEDusa.com/TechnicalNotes.com/TechnicalNotes.asp} and \underline{http://www.SunLEDusa.com/TechnicalNote$

Dec 12,2013